

# 22-23 Climate Survey for Parents/Guardians

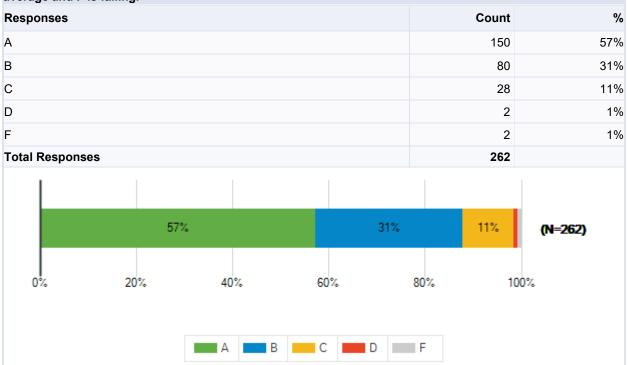
Survey Results

### **Williams Elementary**

Lamar Consolidated ISD February 1 - 22, 2023



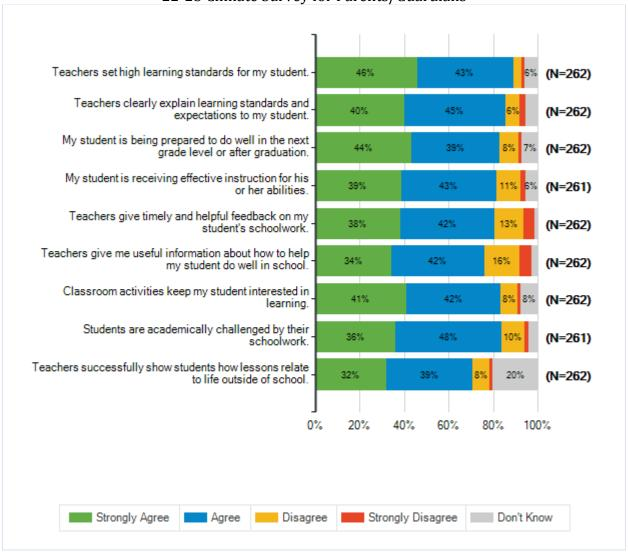
Students receive grades of A, B, C, D or F to report the quality of their work. What grade would you give the overall quality of the education at your student's school? On this scale, A represents outstanding, C is average and F is failing.



#### How strongly do you agree or disagree with each of the following statements?

Below are statements about the quality of education your student receives at this school. As you respond, please think about your experiences this school year.

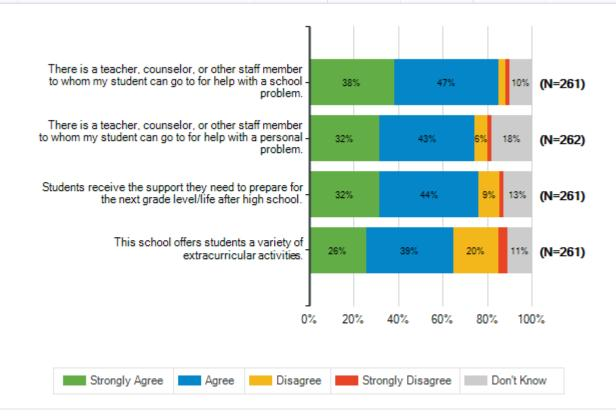
		Strongly Agree	Agree	Disagree	Strongly Disagree	Don't Know	Total Responses
	Teachers set high learning	120	113	10	3	16	
(a)	standards for my student.	46%	43%	4%	1%	6%	262
	Teachers clearly explain	105	119	17	7	14	
(b)	learning standards and expectations to my student.	40%	45%	6%	3%	5%	262
	My student is being prepared	114	103	22	4	19	
(c)	to do well in the next grade level or after graduation.	44%	39%	8%	2%	7%	262
	My student is receiving	101	112	28	5	15	
(d)	effective instruction for his or her abilities.	39%	43%	11%	2%	6%	261
	Teachers give timely and	100	111	34	13	4	
(e)	helpful feedback on my student's schoolwork.	38%	42%	13%	5%	2%	262
	Teachers give me useful	90	109	42	13	8	
(f)	information about how to help my student do well in school.	34%	42%	16%	5%	3%	262
	Classroom activities keep my	108	110	20	4	20	
(g)	student interested in learning.	41%	42%	8%	2%	8%	262
	Students are academically	94	125	26	5	11	
(h)	challenged by their schoolwork.	36%	48%	10%	2%	4%	261
	Teachers successfully show	84	101	20	4	53	
(i)	students how lessons relate to life outside of school.	32%	39%	8%	2%	20%	262



#### How strongly do you agree or disagree with each of the following statements?

Below are statements about the support students receive at school. As you respond, please think about your experiences this school year.

		Strongly Agree	Agree	Disagree	Strongly Disagree	Don't Know	Total Responses
	There is a teacher, counselor, or other staff member to	100	122	8	5	26	
(a)	whom my student can go to for help with a school problem.	38%	47%	3%	2%	10%	261
	There is a teacher, counselor, or other staff member to	83	112	15	5	47	
(b)	whom my student can go to for help with a personal problem.	32%	43%	6%	2%	18%	262
	Students receive the support they need to prepare for the	83	116	24	5	33	
(c)	next grade level/life after high school.	32%	44%	9%	2%	13%	261
	This school offers students a	67	102	53	10	29	
(d)	variety of extracurricular activities.	26%	39%	20%	4%	11%	261

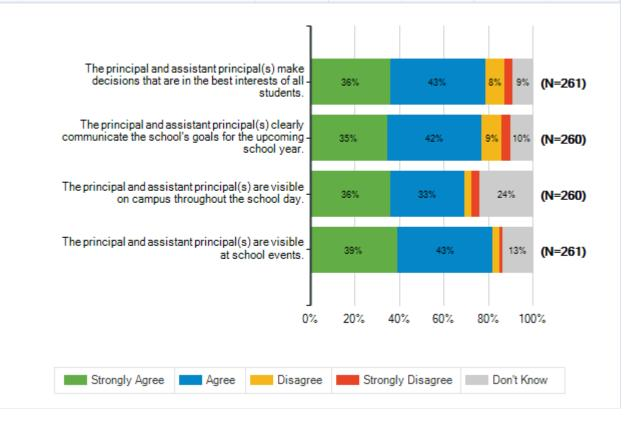


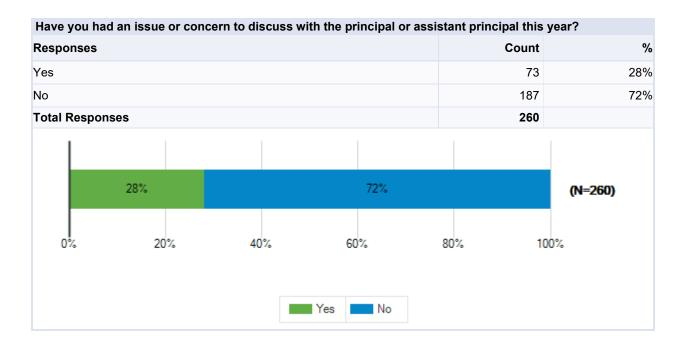
#### How strongly do you agree or disagree with each of the following statements? Below are statements about the support students receive at school. As you respond, please think about your experiences this school year. **Strongly** Strongly Total Agree Disagree **Don't Know** Disagree Responses **Agree** 79 121 30 11 21 My student receives support (a) that addresses his or her 262 30% 11% 4% 8% 46% individual needs. 114 122 12 6 8 (b) My student's teacher(s) is/are available when needed. 262 44% 47% 5% 2% 3% 2 My student is able to 109 127 17 6 (c) complete all of his/her assignments in a timely 261 42% 2% 49% 7% 1% manner. My student receives support that addresses his or her (N=262)30% 46% individual needs. My student's teacher(s) is/are available when needed. 44% 47% (N=262)My student is able to complete all of his/her 42% 49% (N=261)assignments in a timely manner. 0% 20% 40% 60% 80% 100% Strongly Disagree Strongly Agree Agree Disagree Don't Know

#### How strongly do you agree or disagree with each of the following statements?

Below are statements related to the principal and assistant principals. As you respond, please think about your experiences this school year.

		Strongly Agree	Agree	Disagree	Strongly Disagree	Don't Know	Total Responses
	The principal and assistant principal(s) make decisions	94	112	22	9	24	
(a)	that are in the best interests of all students.	36%	43%	8%	3%	9%	261
	The principal and assistant principal(s) clearly	91	109	24	10	26	
(b)	communicate the school's goals for the upcoming school year.	35%	42%	9%	4%	10%	260
	The principal and assistant principal(s) are visible on	94	86	9	9	62	
(c)	campus throughout the school day.	36%	33%	3%	3%	24%	260
	The principal and assistant	103	111	8	4	35	
(d)	principal(s) are visible at school events.	39%	43%	3%	2%	13%	261



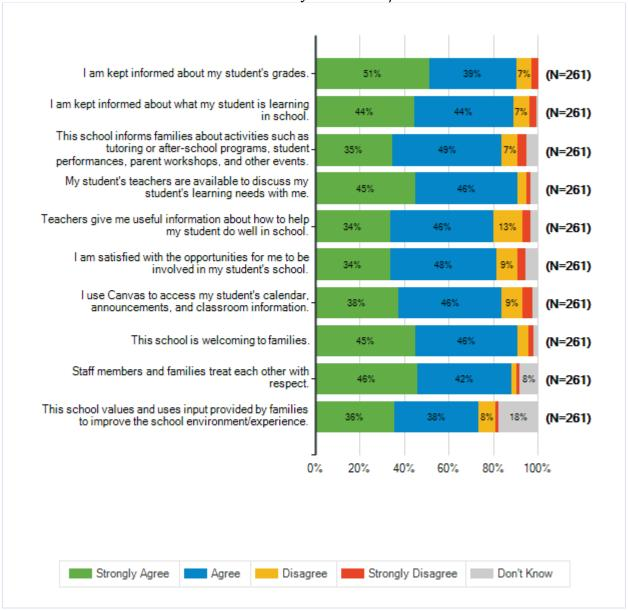


			o discuss wit				
		Strongly Agree	Agree	Disagree	Strongly Disagree	Don't Know	Total Responses
	ha ar aha waa ayailahla ta	27	30	9	5	2	
a)	he or she was available to talk to you.	37%	41%	12%	7%	3%	73
	he or she was courteous	26	29	10	4	4	
b)	and listened to your concerns.	36%	40%	14%	5%	5%	73
	he or she responded to	29	29	7	4	4	
c)	your concerns in a professional manner.	40%	40%	10%	5%	5%	73
	h	22	26	12	9	4	
d)	he or she resolved your concerns.	30%	36%	16%	12%	5%	73
	he or she wa	as available t	o talk to you	37%	41%	12% 7%	N=72\
	he or she wa			37%	41%	12% 7% (	N=73)
	he or she was court			37% 36%	41% 40%	·	N=73) N=73)
		teous and list	ened to your _ concerns.			14%	
	he or she was court he or she respon	teous and list	ened to your concerns. oncerns in a onal manner.	36%	40%	14% (	N=73)
	he or she was court he or she respon	ded to your coprofession	ened to your concerns. oncerns in a onal manner.	36% 40%	40% 40%	14% (	N=73) N=73)
	he or she was court he or she respon	ded to your coprofession	ened to your concerns. oncerns in a onal manner.	36% 40% 30%	40% 40%	14% (	N=73) N=73) N=73)

#### How strongly do you agree or disagree with each of the following statements?

Below are statements about the relationship between you and your student's school. As you respond, please think about your experiences this school year.

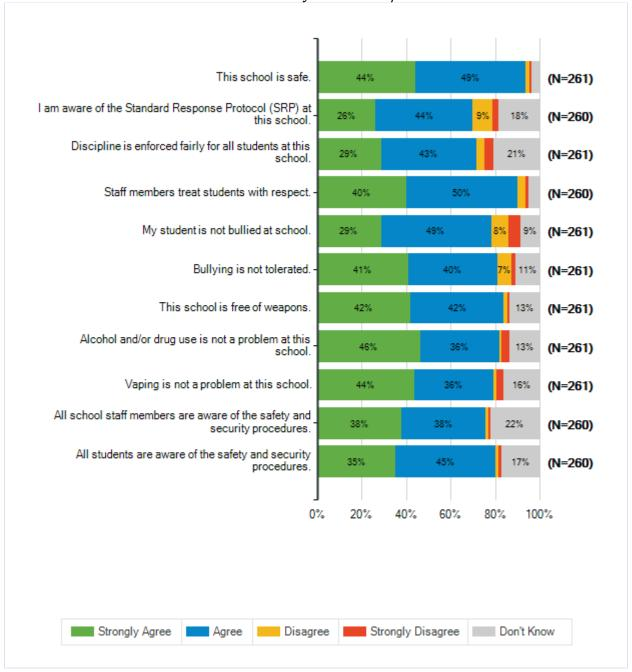
		Strongly Agree	Agree	Disagree	Strongly Disagree	Don't Know	Total Responses
	I am kept informed about my	134	102	18	7	0	
(a)	student's grades.	51%	39%	7%	3%	0%	261
	I am kept informed about	116	116	19	8	2	
(b)	what my student is learning in school.	44%	44%	7%	3%	1%	261
	This school informs families about activities such as tutoring or after-school	91	128	18	11	13	
(c)	programs, student performances, parent workshops, and other events.	35%	49%	7%	4%	5%	261
	My student's teachers are available to discuss my	118	119	11	4	9	
(d)	student's learning needs with me.	45%	46%	4%	2%	3%	261
	Teachers give me useful	89	120	34	9	9	
(e)	information about how to help my student do well in school.	34%	46%	13%	3%	3%	261
	I am satisfied with the	88	125	24	10	14	
(f)	opportunities for me to be involved in my student's school.	34%	48%	9%	4%	5%	261
	I use Canvas to access my	98	121	24	12	6	
(g)	student's calendar, announcements, and classroom information.	38%	46%	9%	5%	2%	261
	This ashael is welcoming to	118	119	13	6	5	
(h)	This school is welcoming to families.	45%	46%	5%	2%	2%	261
	Ctoff manual and and town!!	120	110	6	3	22	
(i)	Staff members and families treat each other with respect.	46%	42%	2%	1%	8%	261
	This school values and uses	93	98	20	4	46	
(j)	input provided by families to improve the school environment/experience.	36%	38%	8%	2%	18%	261



How strongly do you agree or disagree with each of the following statements?

Below are statements related to safety and behavior. As you respond, please think about your experiences this school year.

ulli	s school year.	Ctuan			C4		Total
		Strongly Agree	Agree	Disagree	Strongly Disagree	Don't Know	Total Responses
		115	129	5	2	10	
(a)	This school is safe.	44%	49%	2%	1%	4%	261
	I am aware of the Standard	68	114	23	7	48	
(b)	Response Protocol (SRP) at this school.	26%	44%	9%	3%	18%	260
	Discipling is enforced fairly for	75	112	9	11	54	
(c)	Discipline is enforced fairly for all students at this school.	29%	43%	3%	4%	21%	261
	Staff members treat students	104	130	9	4	13	
(d)	with respect.	40%	50%	3%	2%	5%	260
	My student is not bullied at	75	129	20	14	23	
(e)	school.	29%	49%	8%	5%	9%	261
		107	104	17	5	28	
(f)	Bullying is not tolerated.	41%	40%	7%	2%	11%	261
	This school is free of	110	109	4	3	35	
(g)	weapons.	42%	42%	2%	1%	13%	261
	Alcohol and/or drug use is not	121	93	2	10	35	
(h)	a problem at this school.	46%	36%	1%	4%	13%	261
	Vaping is not a problem at	114	93	3	9	42	
(i)	this school.	44%	36%	1%	3%	16%	261
	All school staff members are	99	98	3	2	58	
(j)	aware of the safety and security procedures.	38%	38%	1%	1%	22%	260
	All students are aware of the	92	116	4	3	45	
(k)	safety and security procedures.	35%	45%	2%	1%	17%	260
	procedures.	JJ /0	40 /0	2 /0	1 70	17 /0	

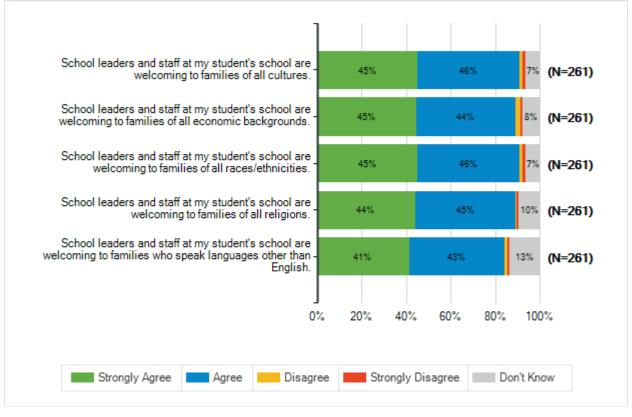


#### How strongly do you agree or disagree with each of the following statements? Below are statements related to how the school is managed. As you respond, please think about your experiences this school year. Strongly Strongly Total Agree Disagree **Don't Know** Disagree Responses **Agree** 5 2 8 117 128 260 (a) My student's school is clean. 45% 49% 2% 1% 3% 7 3 125 10 114 (b) My student has the resources needed for classes. 259 44% 3% 1% 4% 48% My student's school is well-121 8 3 15 113 maintained, with working air (c) conditioning and heat, 260 47% 6% 43% 3% 1% adequate lighting, and wellkept grounds. My student's school is clean. 45% 49% (N=260)My student has the resources needed for classes. 44% 48% (N=259)My student's school is well-maintained, with working air conditioning and heat, adequate lighting, and-43% 47% (N=260)well-kept grounds. 0% 20% 40% 60% 80% 100% Strongly Agree Agree Disagree Strongly Disagree Don't Know

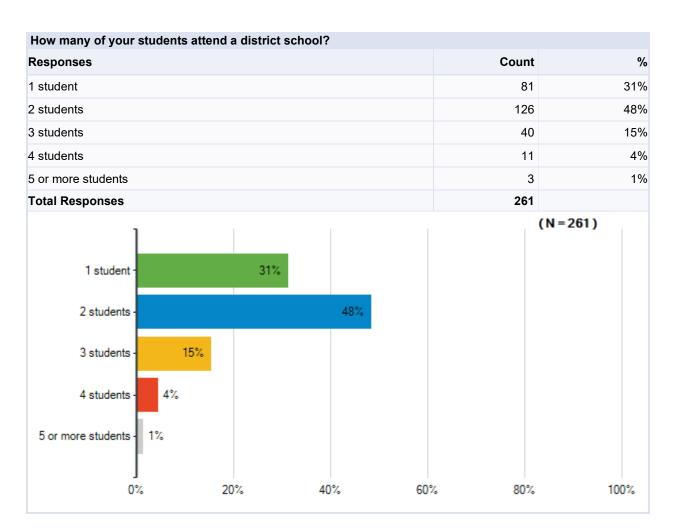
Culture and ClimateThinking about Williams Elementary , how strongly do you agree or disagree with each of the following statements?

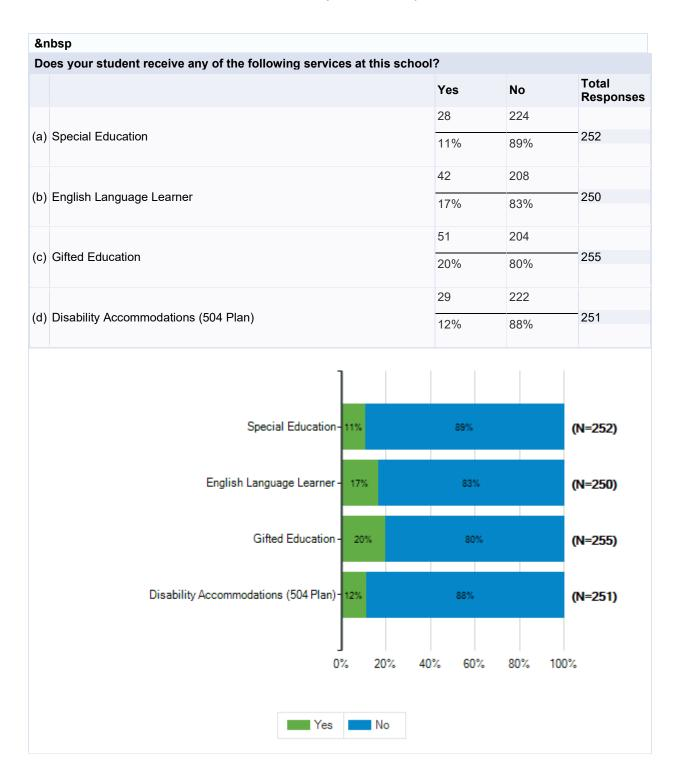
Culture and ClimateThinking about Williams Elementary , how strongly do you agree or disagree with each of the following statements?

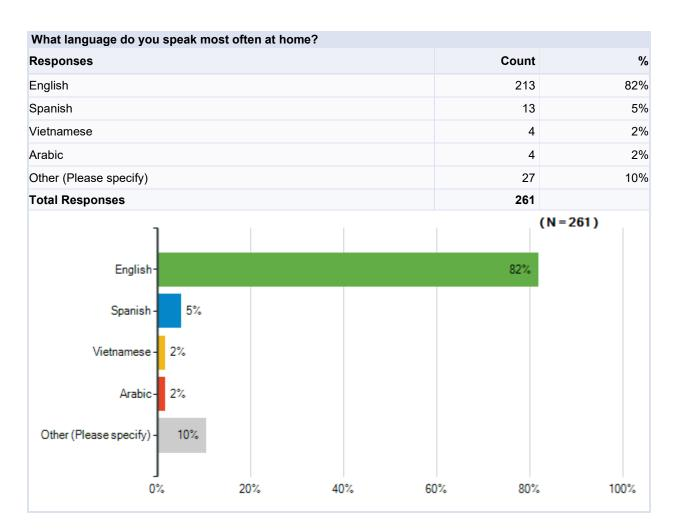
		Strongly Agree	Agree	Disagree	Strongly Disagree	Don't Know	Total Responses
	School leaders and staff at my student's school are	118	119	4	3	17	
(a)	welcoming to families of all cultures.	45%	46%	2%	1%	7%	261
	School leaders and staff at my student's school are	117	115	6	3	20	
(b)	welcoming to families of all economic backgrounds.	45%	44%	2%	1%	8%	261
	School leaders and staff at my student's school are	118	119	4	3	17	
(c)	welcoming to families of all races/ethnicities.	45%	46%	2%	1%	7%	261
	School leaders and staff at my student's school are	115	117	2	2	25	
(d)	welcoming to families of all religions.	44%	45%	1%	1%	10%	261
	School leaders and staff at my student's school are	108	112	3	3	35	
(e)	welcoming to families who speak languages other than English.	41%	43%	1%	1%	13%	261



Responses				Count	9/
Pre-Kindergarten				10	4%
Kindergarten				26	10%
Grade 1				38	15%
Grade 2				46	18%
Grade 3				38	15%
Grade 4				61	23%
Grade 5				41	16%
Grade 6				0	0%
Grade 7				0	0%
Grade 8				0	0%
Grade 9				0	0%
Grade 10				0	0%
Grade 11				0	0%
Grade 12				0	0%
Total Responses				260	
Grade 5 - 16% Grade 6 - 0% Grade 7 - 0% Grade 8 - 0% Grade 9 - 0% Grade 10 - 0% Grade 11 - 0%	3%			(N	= 260)
Grade 12 - 0% 0% 2	0%	40%	60%	80%	100%







Responses					Count		%
Mail					24		9%
Email					237		90%
Telephone					167		64%
Vebsite					26		10%
Notices brought home by student					89		34%
n-person meetings					84		32%
Other (Please specify)					4		2%
Total Unique Responses					262		
Total Responses					631		
Mail - Email -	9%					90%	
Telephone -				64%			
Website -	10%						
Notices brought home by student-		34%					
In-person meetings -		32%					
Other (Please specify) -	2%						
0%	20%	<b>%</b>	40%	60%	80%	Z.	100%

**Note:** Multiple answers per participant possible. Percentages added may exceed 100 since a participant may select more than one answer for this question.

Responses			Count	%
Email			189	72%
District All-Call system (Skylert)			0	0%
District website			2	1%
Facebook			7	3%
Twitter			0	0%
Notice brought home by student			58	22%
From another parent			0	0%
From a District employee			1	0%
Local news media (TV, radio, newspaper, website)			0	0%
Other (Please specify)			4	2%
Total Responses			261	
-	1		, (	N = 261)
Email -			72%	
District All-Call system (Skylert)-	0%			
District website-	1%			
Facebook-	3%			
Twitter-	0%			
Notice brought home by student-		22%		
From another parent-	0%			
From a District employee-	0%			
Local news media (TV, radio, newspaper, website)	0%			
	2%			
Other (Please specify) -	2/0			